Update on Myotonic Dystrophy Type-2 Research (University of Rochester)

> 2016 MDF Annual Conference Chad Heatwole, MD, MS-CI



"Myotonic Dystrophy is perhaps the most variable of all human disorders."

Peter S. Harper, PhD Professor of Human Genetics Cardiff, United Kingdom



Important First Question:

 What symptoms and issues have the greatest impact on myotonic dystrophy type-2 (DM2) patients' lives?



Patient Reported Impact of Symptoms for Myotonic Dystrophy Type-2 (PRISM-2)





Patient-Reported Impact of Symptoms in Myotonic Dystrophy Type 2 (PRISM-2)

ABSTRACT

Chad Heatwole, MD,

Nicholas Johnson, MD

Jeanne Dekdebrun, MS

James E. Hilbert, MS

Elizabeth Luebbe, MS

William Martens, BA

Christine Quinn, MS

Nan Rothrock, PhD

Charles Thornton, MD

David Victorson, PhD

Richard T. Moxley III,

Barbara G. Vickrey, MD,

Michael P. McDermott,

MSCI

PhD

MPH

MD

Rita Bode, PhD

Nuran Dilek, MS

Objective: To determine the frequency and relative importance of the most life-affecting symptoms in myotonic dystrophy type 2 (DM2) and to identify the factors that have the strongest association with these symptoms.

Methods: We conducted a cross-sectional study of adult patients with DM2 from a National Registry of DM2 Patients to assess the prevalence and relative importance of 310 symptoms and 21 symptomatic themes. Participant responses were compared by age categories, sex, educational attainment, employment status, and duration of symptoms.

Results: The symptomatic themes with the highest prevalence in DM2 were the inability to do activities (94.4%), limitations with mobility or walking (89.2%), hip, thigh, or knee weakness (89.2%), fatigue (89.2%), and myotonia (82.6%). Participants identified the inability to do activities and fatigue as the symptomatic themes that have the greatest overall effect on their lives. Unemployment, a longer duration of symptoms, and less education were associated with a higher average prevalence of all symptomatic themes (p < 0.01). Unemployment, a longer duration of symptoms, sex, and increased age were associated with a higher average effect of all symptomatic themes (p < 0.01).

Conclusions: The lives of patients with DM2 are affected by a variety of symptoms. These symptoms have different levels of significance and prevalence in this population and vary across DM2 subgroups in different demographic categories. *Neurology*® 2015;85:2136-2146



The Goldberg Nathan Foundation for Myotonic Dystrophy Type-2 Research at the University of Rochester



Specific Aim

- To use direct patient input to identify the symptoms that are most common to adult myotonic dystrophy type-2 patients.
- To use direct patient input to identify the symptoms that are most important to adult myotonic dystrophy type-2 patients.

Phase 1:

 15 DM2 patients were interviewed and were asked what aspects of DM2 have the highest impact on their lives



Results

- 943 direct quotes were coded
- 310 potential high-impact DM1 symptoms were identified
- 21 major symptomatic themes



Symptomatic Themes

Myotonia

- Activity limitation
- Limitations with mobility or walking
- Impaired sleep or daytime sleepiness
- Problems with shoulders or arms
- Back, chest, or abdominal weakness
- Problems with choking and swallowing
- Decreased satisfaction in social situations
- Difficulty thinking
- Difficulty with medication side effects

- Pain
- Hip, thigh, or knee weakness
- Gastrointestinal issues
- Problems with hands or fingers
- Problems with vision, hearing, or smell
- Impaired body image
- Decreased performance in social situations
- Emotional issues
- Communication difficulties
- Issues having children



Phase 2: Cross Sectional Validation Study

- All eligible DM2 registry patients were sent questions (in survey form) regarding 310 specific symptoms and 21 major themes of health identified through phase 1
- For each symptom participants answered if they had the symptom (and if so how much impact it had on their life)
- Participants also provided their gender, age, time since symptoms started, employment status, and education level



Participants

- 21 or older
- DM2 Members of the National Registry of DM and FSHD Patients and Family Members





Directions: Please check the box that applies to you for each item.						
9. How much does the following impact your life?	I don't experience this	I experience this but it does not affect my life	It affects my life a little	It affects my life moderately	It affects my life very much	It affects my life severely
a.) Limitations with mobility or walking						
b.) Problems with hands or fingers						
c.) Emotional issues						
d.) Difficulty thinking						
e.) Decreased satisfaction in social situations						
f.) Decreased performance in social situations						
g.) Inability to do activities						
h) Fatigue						
i.) Pain						
j.) Problems eating						
k.) Communication difficulties						
1.) Problems with shoulders or arms						
m.) Back, chest, or abdomen weakness						
n.) Changed body image due to disease						
o.) Problems with physical health						



DM2 Results:

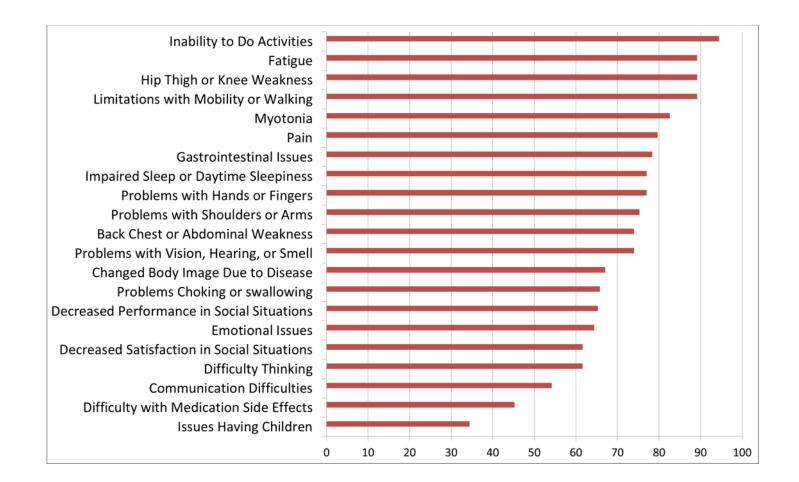
- 74 DM1 patients participated (62% response rate)
- 31 states represented
- White, Black, Asian, American Indian/Alaska Native, and Latino Americans were represented
- In total patients replied to over 12,713/13,008 questions (97.7%)

Table 1. Clinical and Demographic Information ofPhase II Myotonic Dystrophy Type-2 Respondents from	the National Registr
Characteristic	
No. of patients studied	74
Sex, no. (%)	
Male	26 (35.1)
Female	48 (64.9)
Age in years	
Mean (SD)	57.0(12.0)
Range	27-82
Responded by paper survey, no. (%)	74 (100.0)
Race, no. (%)	
White	73 (98.7)
Other	1 (1.4)
Stated that they had a genetic test for DM2, no. (%)	
Yes	67 (90.5)
No	5 (6.8)
Omitted †	2 (2.7)
States represented	31
Hispanic or Latino, no. (%)	1(1.4)
Reported age when symptoms first started	
Mean, (SD)	36.2(13.4)
Employed, no. (%)	33(44.6)
Level of education completed, no. (%)	
Master's or doctorate	24 (32.4)
College	27 (36.5)
Technical degree	6 (8.1)
High school	15 (20.3)
Grade school	1 (1.4)
Omitted †	1 (1.4)

† Number of times the question was left unanswered by study participants



Prevalence of Symptomatic Themes

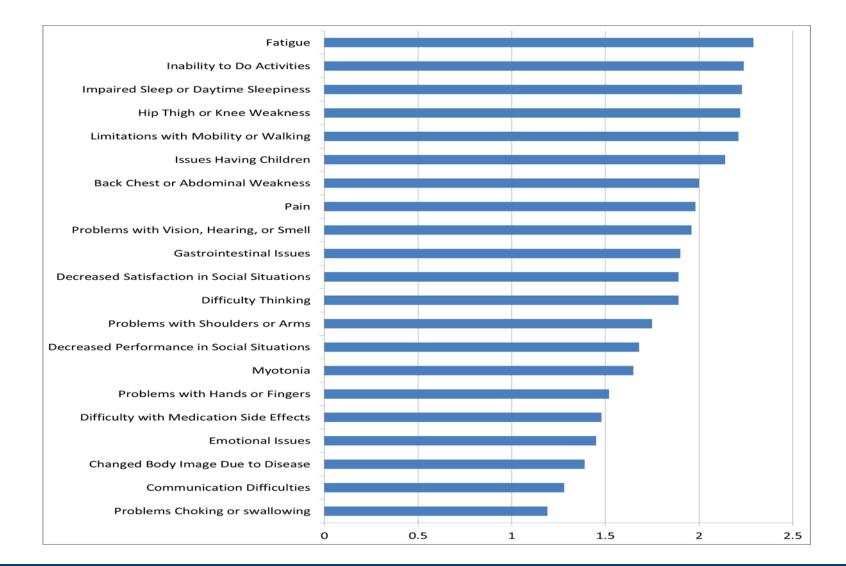




The Themes that have the Greatest Impact on Patients

- 0: No impact
- 1: Impacts one's life a little
- 2: Affects one's life moderately
- 3: Affects one's life very much
- 4: Affects one's life severely

Relative Impact of Symptomatic Themes





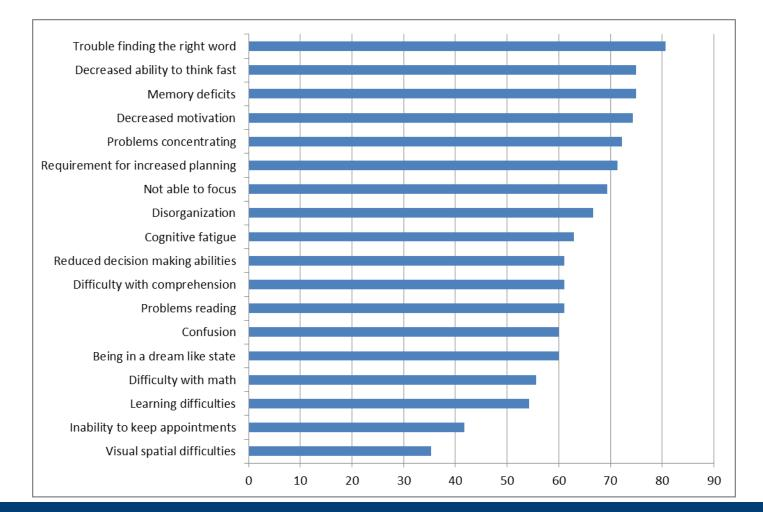
UNIVERSITY of ROCHESTER

Most Prevalent DM2 Symptoms (310)

- Difficulty getting up from the floor or ground (100%)
- Leg weakness (100%)
- Difficulty squatting down (100%)
- Difficulty walking up hills or inclines (100%)
- Difficulty rising from a seated position (97.4%)
- Impaired walking (97.4%)
- Difficulty with stairs (97.4%)
- The inability to run (97.4%)
- Difficulty with balance (97.3%)
- Difficulty with rough ground (97.2%)



Prevalence of Cognitive Symptoms in DM2

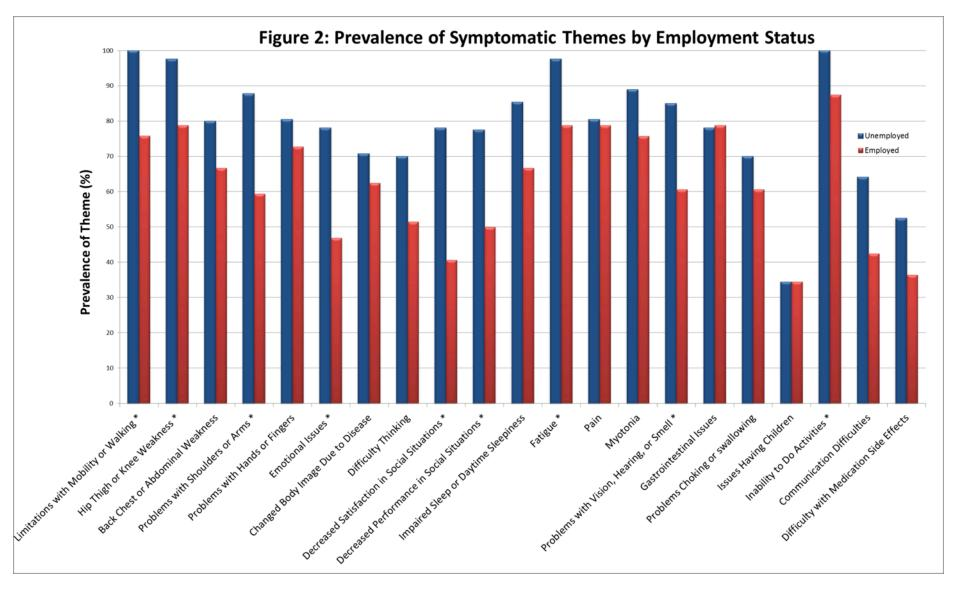




DM2 Subgroup Analysis (Prevalence)

- No difference based on gender
- Participants older than 60 had a higher prevalence of pain (p = 0.04)
- Participants who had a college degree had problems with their shoulders and arms less frequently than those without a college degree (p = 0.03).
- Participants with a longer duration of symptoms were more likely to report fatigue (p < 0.01), limitations with mobility or walking (p = 0.02), or problems with shoulders or arms (p = 0.04).





DM2 vs DM1

- pain (DM2: 79.7%; DM1: 74.0%)
- inability to do activities (DM2: 94.4%; DM1: 84.6%)
- difficulty thinking (DM2: 61.6%; DM1:55.2%)
- limitations with mobility or walking (DM2: 89.2; DM1: 85.0%)



Key Points from PRISM-2

- There are many issues and symptoms that have a varying level of impact on DM2 patients' lives
- The most frequently occurring (or described) issue is not always the one that is most important to patients
- Pain is an important symptom that progresses with DM2 age
- Employment status is highly associated with disease burden in DM2



Utility of PRISM-2

- May help physicians better identify and address areas of importance to patients
- Provides an estimate of expected progression of disease in DM1
- Provides base information for the creation of a custom designed instrument to measure patient-relevant outcomes during upcoming clinical trials (MDHI2)



Neurology®

Teaching Video NeuroImages: Trapezius myotonia percussion sign in myotonic dystrophy type 2 Nicholas E. Johnson and Chad R. Heatwole

Nicholas E. Johnson and Chad R. Heatwole *Neurology* 2013;80;e251 DOI 10.1212/WNL.0b013e318296e905

A New Clinical Sign for DM2





Ongoing Research



Study of Pathogenesis and Progression in DM (STOPP DM)

- Studying 40 patients with DM2
- Patients evaluated at baseline, 1 year, and 3 year in Rochester, NY
- Evaluating strength, muscle function, myotonia, EKG, patient reported disease burden, muscle mass, laboratory data, genetic biomarkers
- Muscle biopsy, EMG

Purpose

- Learn more about how myotonic dystrophy type-2 changes over time
- Develop clinical trial infrastructure in preparation for therapeutic trials
- Identify factors that modify disease

Contact Information

- Jeanne Dekdebrun, Elizabeth Luebbe (Vending Area)
- **585-276-4611**
- Jeanne_Dekdebrun@urmc.rochester.edu



National Registry for Myotonic Dystrophy & Facioscapulohumeral Dystrophy







National Registry for Myotonic Dystrophy & Facioscapulohumeral Dystrophy

- Registry designed to study patients with DM1, DM2, and FSHD patients over time
- 203 verified DM2 patients (1152 DM1 patients)
- In existence for 16 years
- Utilized as a mechanism to contact patients for potential involvement in clinical trials
- Medical records are reviewed prior to inclusion in the registry

Contact Information

- <u>dystrophy_registry@urmc.rochester.edu</u>
- Jim Hilbert/ Liz Luebbe
- **1-888-925-4302**
- Vending Area
- Clinicaltrials.gov (NCT00082108)



Join the Myotonic Dystrophy Family Registry today - help us better understand and improve the lives of the people and families living with DM.

BENEFIT:

- You will learn about clinical trials for which you or your affected family member(s) may be eligible.
- You can see graphs and charts of the anonymous data, any time you want, by simply logging into and searching the Registry's anonymous (de-identified) data.



www.myotonicregistry.org

- Nicholas Johnson, MD
- Richard Moxley, MD
- Robert Holloway, MD, MPH Charles Thornton, MD Robert Griggs, MD James Hilbert, MS Tracy Forrester

- Liz Luebbe
- Nuran Dilek Chirstine Ouinn
- Bill Martens, BA
- Mike McDermott, Ph.D
- Nancy Chin, Ph.D.
- Eileen Eastwood
- Jeanne Dekdebrun
- David Herrmann, M.B.B.Ch.

- David Herrmann, M.B.B.Ch. Shree Pandya, PT, MS Kate Eichinger, PT, DPT, NCS Deb Guntrum, NP Cindy Gibson, NP Barbara Vickrey, MD (U.C.L.A.) David Cella, Ph.D. (PROMIS Network) Nan Rothrock, Ph.D (Northwestern, IL) Rita Bode, Ph.D. (PROMIS Network) David Viateson, Ph.D. (NauraOol Natu

- Rita Bode, Ph.D. (PROMIS Network) David Victorson, Ph.D. (NeuroQol Network) Ora Prilleltensky, Ed.D. (University of Miami) John Day, M.D., Ph.D. (Stanford, California) John Kissel, M.D. (The Ohio State, Ohio) Kevin Flanigan, M.D. (Nationwide Children's, Ohio) Kenneth Fischbeck, M.D. (NIH) Tatiana Foroud, Ph.D. (Indiana University, Indiana) Giovanni Meola, MD (Milan, Italy) Baziel Van Engelen, MD, Ph.D. (Nijmegen, Netherlands Benedikt Schoser, MD (Munich, Germany) Silvere van de Maarel, Ph.D. (University of Leiden) Richard Lemmers, Ph.D. (University of Leiden) Michael Rose, MD (Kings College, United Kingdom)

- Michael Rose, M.D. (Kings College, United Kingdom) Craig Campbell, M.D. (University of Western Ontario, Canada) Anne-Berit Ekstroem, MD, PhD (Queen Silvia Children's Hospital, Sweden)









S National Institute of Arthritis and Musculoskeletal and Skin Diseases

National Institutes of Health, Department of Health and Human Services





The Neuromuscular Institute of Quality-of-Life Studies and Outcome Measure Development



FOUNDATION



Connecting

